Handheld Megohmmeters

Models 6522, 6524, 6526, 6532, 6534 & 6536

Insulation Resistance Testers Including Multimeter Functions

15:59

Arel 🔔 ••)) 🕑 🚯 🗔

٨

TEST

HOLD

A

kΩ

MR-R)-

() AEMC



- Selectable test voltages from 10 to 1000V (model dependent)
- Insulation resistance measurement up to 200GΩ (model dependent)
- Automatic discharge at the completion of the test
- Manual, Lock & Timer test modes
- PI / DAR Ratio calculations (model dependent)
- Active voltmeter detects live voltage prior to starting a test
- Automatic test inhibition if live voltage above 25 volts detected
- 200mA / 20mA continuity measurement with active protection without fuses
- Measures V (AC & DC), Hz, Ω , k Ω , capacitance and cable length (model dependent)
- ∆REL mode for comparative measurements displayed as a value or %
- Test lead compensation eliminates lead resistance from continuity measurements
- Data storage of test results (model dependent)

IP 54 Rated

 Computer report generation of test results (model dependent)

Our products are backed by over 100 years of experience in test and measurement equipment, and encompass the latest international standards for quality and safety.

110.6 99



Find Quality Products Online at:

www.GlobalTestSupply.com

100M

MODELS 6522, 6524 and 6526

Ideal for testing cables, small motors, pumps, transformers and industrial equipment





Model 6522

Model 6524


▼ FEATURES

- Simple to use, handheld, compact and lightweight
- General purpose multimeter functions including voltage, frequency, resistance, continuity and capacitance (model dependent)
- Spot test and timed insulation resistance measurement
- PI and DAR ratios calculated to determine the quality of the insulation independent of ambient temperature (model dependent)
- ∆REL function enables measurement of the difference between a reference value and new measured value (Models 6524 and 6526)
- Data storage allows comparison of results with previous test and report generation (Models 6524 and 6526)
- Alarms with Green/Red Pass/Fail indicator light (Model 6526)
- FREE DataView[®] software for configuring real-time communication with a PC and report generation with pre-defined or user defined templates for use with Model 6526
- Bluetooth (Class 2 wireless communication from up to 30 ft away) with Model 6526





Model 6526



DESCRIPTION	CATALOG NO.
Megohmmeter Model 6522 (Digital w/Analog Bargraph, 250V, 500V, 1000V, Continuity, V)	2155.51
Megohmmeter Model 6524 (Digital w/Analog Bargraph, Alarm, 50V, 100V, 250V, 500V, 1000V, Ohm, Continuity, V, kΩ, Mem)	2155.52
Megohmmeter Model 6526 (Digital w/Analog Bargraph, Alarm, 50V, 100V, 250V, 500V, 1000V, Ohm, Continuity, V, kΩ, Cap, Mem, Bluetooth w/DataView [®] Software)	2155.53



Find Quality Products Online at:

www.GlobalTestSupply.com

TELECOM & ELECTRONICS Models 6532 & 6534

MODEL 6532

LOCK

Ideal for insulation measurements on communication cables, Ethernet cables and other low voltage DC wiring

▼ FEATURES

- Simple to use, handheld, compact and lightweight
- 50 or 100V insulation test voltage selection
- Insulation resistance measurement up to 20GΩ
- Measures resistance, capacitance, leakage current, AC voltage and frequency
- AREL function enables measurement of the difference between a reference value and new measured value
- Measure and display cable length up to 328,084 ft (100km)
- FREE DataView[®] software for configuring communication w with pre-defined c
- Bluetooth (Class up to 30 ft away)

2	а. 110.5 ма 9.95 ма	in a
	HOLD MEM SETUP +5+	

MEGOHMMETERS







351



MODEL 6534

Ideal for insulation measurements on electronic components and circuits, Ethernet cables and other low voltage DC wiring

▼ FEATURES

- Simple to use, handheld, compact and lightweight
- 10 to 500V insulation test voltage selection
- Insulation resistance measurement from 2kΩ to 50GΩ
- Compatible with the specific requirements of the electronics industry for both low current applications and power stages
- AREL function enables measurement of the difference between a reference value and new measured value
- FREE DataView[®] software for configuring real-time communication with a PC and report generation with pre-defined or user defined templates
- Bluetooth (Class 2 wireless communication from up to 30 ft away)
- General purpose multimeter functions including voltage, resistance & continuity

DESCRIPTION

Megohmmeter Model 6532 (Digital w/Analog Bargraph, Alarm, 50V, 100V, Ohm, Continuity, V, kΩ, Cap, Mem, Bluetooth

Megohmmeter Model 6534 (Digital w/Analog Bargraph, Alarm, 10V, 25V, 100V, 250V, 500V, Ohm, Continuity, V, kΩ, Mem, Bluetooth w/DataView® Software)



Find Quality Products Online at:

www.GlobalTestSupply.com

sales@GlobalTestSupply.com

CATALOG NO.



SPECIAL APPLICATIONS Model 6536

ΔR

MODEL 6536

Ideal for special applications in the aerospace and defense sectors and for ESD testing where specific test voltages are required

▼ FEATURES

- Simple to use, handheld, compact and lightweight
- Variable test voltage selection from 10 to 100V in 1V increments
- Insulation resistance measurement from 2kΩ to 20GΩ
- Covers the specific requirements which require a low test voltage and strict adherence to testing procedures
- ∆REL function enables measurement of the difference between a reference value and new measured value
- Test lead compensation eliminates lead resistance from continuity measurements
- General purpose multimeter functions including voltage resistance and continuity
- Available in an optional ESD Floor Test Kit





CATALOG NO.

2155.57

DESCRIPTION

Megohmmeter Model 6536 ESD Floor Test Kit

▼ HOW TO CHOOSE THE RIGHT MEGOHMMETER FOR YOUR APPLICATION NEEDS

FUNCTIONS	6522	6524	6526	6532	6534	6536
Applications	In	dustrial Maintenan	се	Telecom	Electronics / ESD	Special
Test voltage	250-500-1000V	50-1000V 50-100-250-500-1000V		50-100V	10-25-100-250- 500V	10 to 100V 1V Increments
Range	40GΩ	200G Ω	200GΩ	20G Ω	50GΩ	20G Ω
Leakage Current	-	•	•	•	•	•
Manual / Lock / Duration Modes	•	•	•	•	•	•
PI / DAR Ratios	-	•	•	•	-	-
Alarms	-	٠	•	•	•	٠
∆REL	-	•	•	•	•	♦
Continuity	•	•	•	•	•	♦
Voltage	•	•	•	•	•	♦
Frequency	-	•	•	•	-	-
Resistance	-	•	•	•	•	♦
Capacitance	-	_	•	•	-	_
Cable Length	-	_	_	•	-	-
Magnetic Mounting	-	•	•	•	•	•
Data Storage	-	•	•	•	•	_
Bluetooth Communication	-	_	•	•	•	-
Remote Probe Compatible	•	٠	•	•	•	٠
Categories			600V	CAT IV		
Display	Dual Line with Bargraph					



Find Quality Products Online at:

www.GlobalTestSupply.com

SPECIFICATIONS 1000V Models

1M

D

ARP

LOCK

MEGOHMMETERS

SPECIFICATIONS	6522	6524	6526	6532	6534	6536
INSULATION TESTS						
Test Voltages	250V, 500V, 1000V	50V, 100V, 250	V, 500V, 1000V	50V, 100V	10V, 50V, 100V,	Variable 10 to 100V
		250V, 500V		(1V steps)		
Measurement Range: 10V	-	-	_	-	2k to 1GΩ	2k to 2GΩ
25V	-	-	-	-	5k to 2GΩ	$5k\Omega$ to $5G\Omega$
50V	-	10k to		10k to 10GΩ	-	$10k\Omega$ to $10G\Omega$
100V 250V	 50k to 10GΩ	20k to 50k to		20k to 20G Ω	20k to 10GΩ 50k to 25GΩ	$20k \text{ to } 20G\Omega$
500V	100k to 20GΩ		100GΩ		100k to 50GΩ	
1000V	200k to 20032	200k to			-	
Variable Test Voltage	_		_	_	_	(V/5)kΩ - (V/5)GΩ
Measurement Range/Resolution	1(0 to 39.99MΩ / 10kΩ; 4 9GΩ / 10MΩ; 40.0 to 20		
Accuracy			±(3% + 2cts) ⁽²⁾			±(3% + 2cts) ⁽³⁾
Test Voltage (l < 1mA)			0% + 20%			±0.5V
Test Voltage Accuracy			(+ 3cts)		
Test Current Display/Resolution	-	0.	.01 to 39.99µA / 10nA;	40.0 to 399.9µA / 100nA	; 0.400 to 2.000mA / 1	μA
Test Current Accuracy	-			$\pm(10\% + 3cts)$		1
PI/DAR Ratios	-	Yes	Yes	Yes	_	-
Test Lock Timor (minus)	0 to 40 min	0 to 40 min		es 0 to 40 min	0 to 10 min	0 to 40 min
Timer (min:s) Discharge Time (at 25V)	0 to 40min					U to 40min
Automatic Test Inhibit	< 2 s/µF If live voltage > 25V detected					
Alarms	2 fixed thresholds + 1 programmable threshold					
EC 61557	Yes		Up to 2G	orogrammable arreshola	2 GΩ	2 GΩ
VOLTAGE	100		00 10 20		Edel	2011
Measurement Range/Resolution			0.3 to 399.9V / 0.1	V; 400 to 700V / 1V		
Accuracy/Input Impedance			±(3% + 2ct	s) / 400kΩz		
Operating Frequency			DC; 15.3	to 800Hz		
FREQUENCY						
Measurement Range / Resolution /Accuracy	-	15.3 to 399.9Hz/0.1Hz	/±(1% + 2cts); 400 to 8	00Hz/1Hz/±(1% + 1ct)	-	-
CONTINUITY		1				
Measurement Range /Test Current	0.00Ω - 10.00Ω (200mA)			00Ω (200mA); 0.0 to 100).0Ω (20mA)	
Accuracy/Open Circuit Voltage				cts) / ≥ 6V		
Measurement Current	0.0 (1)	200mA r		0mA); 20mA range: 20m		
Continuity Thresholds (Quick Beep)	2Ω fixed 2Ω , 1Ω, programmable threshold up to 9.99Ω Ω					
Lead Compensation RESISTANCE				9.9902		
Measurement Range/Resolution/	$- \frac{0 \text{ to } 3999\Omega / 1\Omega; 4.00 \text{k to } 39.99 \text{k}\Omega / 10\Omega / \pm (3\% + 2 \text{cts})}{40.0 \text{k to } 399.9 \text{k}\Omega / 10\Omega\Omega; 400 \text{k to } 1000 \text{k}\Omega / 1 \text{k}\Omega / \pm (3\% + 2 \text{cts})}$					
Accuracy CAPACITANCE			40.0K 10 339.3K22 / 1	0052, 400K to 1000K527	$1K_{2}/\pm (3/0+2013)$	
Measurement Range/Resolution	_	_		F, 400 to 3999nF / 1nF .0µF / 10nF	_	-
Accuracy	-	-		+ 2cts)	_	_
Cable Length Measurement	_	-	_	0 to 100km	_	-
GENERAL SPECIFICATIONS						
Display		21	ine 4000cts + logarithm	ic bargraph; with backlig	pht	
Storage	- 300 measurements 1300 measurements -					-
Communication	_	-		oth, Class II (approximate	y 30 ft)	-
Power Supply				ine batteries		
DataView® Software	_	-	Included	Included	Included	-
Auto Power OFF				es	50)	
Dimensions/Weight		8.30		08 x 60mm) / 1.873lb (8	bUg)	
IP Rating	IP 54 / IK 04					
Safety Rating/CE Rating	IEC 61326 - 1 / IEC 61010 - 1 and IEC 61010 - 2 - 030, 600V CAT IV					
Compliance With Standards	IEC 61557 parts 1, 2, 4 and 10 (2) To be added: 10V: 1% per 0.1GΩ; 25V: 0.4% per 0.1GΩ, 50V: 2% per GΩ, 100V: 1% per GΩ; 250V: 0.4% per GΩ; 500V: 0.2% per GΩ; 1000V: 0.1 %					

(1) $2k\Omega$ for Models 6532, 6534 & 6536 (2) To be added: 10V: 1% per 0.1G Ω ; 25V: 0.4% per 0.1G Ω , 50V: 2% per G Ω , 100V: 1% per G Ω ; 250V: 0.4% per G Ω ; 500V: 0.2% per G Ω ; 1000V: 0.1 % per G Ω (3) 10% / U_N is added per 100M Ω



Find Quality Products Online at:

www.GlobalTestSupply.com

FRONT/TOP PANEL & FUNCTIONAL DISPLAYS Model Dependent

100M

Remote TOP PANEL FUNCTIONAL DISPLAY probe connection A > 700V Input Input terminal terminal 1 $G\Omega VHz\%$ GΩ MΩmAµA FRONT PANEL 2 Navigation Buttons: GΩnFµF Display instrument information $M\Omega V_{AC}^{DC}$ Turn buzzer on Blue backlit LCD kΩmA 3 or off Turn power save Access to •••) 🕑 🚷 🖃 🕂 HOLD 4 on or off instrument Program test time information & setup / Timer Select displayed Bargraph display of insulation measurement activation parameters ••)) 🕑 😫 🖃 2 Secondary display Program alarm Test lead set points Main display resistance 3 Secondary Function: compensation / Function indicators Δ Hold Backlight Data storage Ö -× HOLD MEM SET-UP ∆REL set and compare Alarm activation / A multimeter TEST Deactivation * CLR measurements to a reference value OFF V **TEST** button •••)) Ω kΩ HE Memory recall/ MR-8)-4 Bluetooth activation Test function NOTE: () AEMO selection switch **Buttons & Functions Are Model** Dependent **FUNCTION KEY** (L) Select the LOCK, TIMER, PI or DAR functions × Switch the display back lighting on and off HOLD Freeze / unfreeze the measurement display SET UP Configure user programmable functions 0 Eliminate test lead resistance from continuity measurement Models 6524, 6526, 6532, 6534 and 6536 - the ALARM key is used to activate / deactivate the alarms. Model 6526 - the ALARM key also has a two-color (green and red) indicator to indicate pass/fail conditions Select test time, voltage or test current results to show on the secondary display: · Program test duration for insulation measurements Choose 200 or 20mA continuity test current • Program alarm thresholds for Models 6524, 6526, 6532 and 6534 △REL key is used to display the measurement from which a stored reference measurement is subtracted AREL (Models 6524, 6526, 6532 and 6534) MEM MEM key is used to store measurements (Models 6524, 6526, 6532 and 6534) CLR CLR key is used to erase stored measurements (Models 6524, 6526, 6532 and 6534) *

Activate/deactivate Bluetooth wireless communication (Models 6526, 6532 and 6534)



Find Quality Products Online at:

www.GlobalTestSupply.com

DATAVIEW SOFTWARE For Models 6526, 6532 and 6534

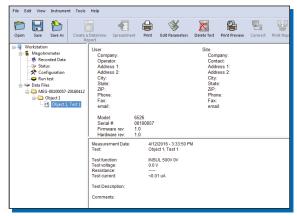
¹⁰⁰⁰ 1000M MEGOHMMETERS



DataView® Software automatically recognizes the instrument when it is connected to the PC and opens the corresponding control panel. The tree structure menu offers users direct access to the data recorded in the instrument and its configuration.

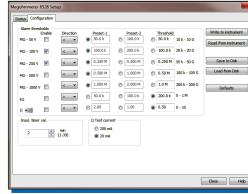
Other Functions Available:

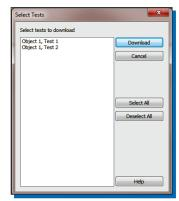
- Start and stop tests for your PC
- Real-time display of active tests
- DAR and PI ratio programming and display
- Graphical plot of the tests
- Generate reports from test results



Tree structured status screen provides the ability to select connected instruments, configure instruments, see the instrument's status and review stored test results.

Configuration		
nstrument		Write to instrument
Model: 6526	Firmware release: 1.0	
Serial number: 00100057		Auto Power OFF
Serial number: 00100057	Hardware release: 1.0	I ON
		© OFF
xternal com. link		Buzzer
Name (10 characters max.)	6526 CustomName	() ON
Name (10 characters max.)	6326_ Costonivenc	© OFF
feasurement memory		
Already used	0.2%	Clear latest record
		Clear all memory
		Cool of menory



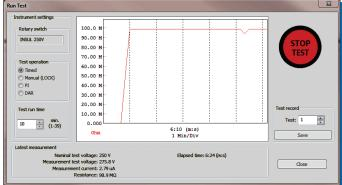


Status screen allows you to assign a unique name Configuration screen allows you to set alarm levels, for the instrument and to check and clear memory test time and to read and write configurations from and to the instrument.

Select individual or multiple tests to download and review on your computer.

un Test Rotary switch 90.00 M INSUL 250V START 80.00 1 TEST 70.00 1 Test operation 60.00 Timed 50.00 M) Manual (LOCK) 🔿 PI 40.00 M 30.00 20.00 1 10.00 M -Test: 1 min. (1-39) 0.000 6:50 (m:s) 1 Min/Div Elapsed time: 7:03 (m:s) t test voltage: 275.8 V ement current: 2.79 uA Close

Select test conditions and start a test from the PC and display real-time measurement results graphically.



Stop a test in progress and display the test results.



as needed.

Find Quality Products Online at:

www.GlobalTestSupply.com



ORDERING INFORMATION & ACCESSORIES

All Models

ELECTRO STATIC DISCHARGE (ESD) FLOOR TEST KIT

The Model 6536 is also available as a floor kit. The kit contains the meter, two 5 pound (2.3 kg) floor weights, also referred to as NFPA probes, that are in compliance with EOS/ ESD 11.11 specifications. Each floor weight is coated with insulative paint and a conductive rubber base. The instrument, floor weights and test leads are packaged in a rugged field case. The kit provides all the necessary elements for compliance with the ANSI/ESD S20-20-2007 standard for testing ESD flooring. The system is ideal for testing both point to ground and point to point ESD flooring measurements.

Megohmmeter Model 6536 ESD Floor Test Kit Catalog #2155.57

VORDERING INFORMATION

MODEL	CAT. #	DESCRIPTION
6522	2155.51	Soft carrying pouch, two 1.5m test leads (red/black), two alligator clips (red/black), 1 black test probe, 6 AA batteries and user manual
6524	2155.52	Soft carrying pouch, two 1.5m test leads (red/black), two alligator clips (red/black), 1 black test probe, 6 AA batteries and user manual
6526	2155.53	Soft carrying pouch, two 1.5m test leads (red/black), two alligator clips (red/black), 1 black test probe, 6 AA batteries, quick start guide and a USB stick with DataView [®] software and user manual
6532	2155.54	Soft carrying pouch, two 1.5m test leads (red/black), two alligator clips (red/black), 1 black test probe, two "grip" probes (red/black), 6 AA batteries, quick start guide and a USB stick with DataView® software and user manual
6534	2155.55	Soft carrying pouch, two 1.5m test leads (red/black), two alligator clips (red/black), 1 black test probe, two "grip" probes (red/black), 6 AA batteries, quick start guide and a USB stick with DataView® software and user manual
6536	2155.56	Soft carrying pouch, two 1.5m test leads (red/black), two alligator clips (red/black), 1 black test probe, two "grip" probes (red/black), 6 AA batteries and user manual



▼ OPTIONAL ACCESSORIES

The Continuity Pole facilitates continuity measurements on multiple points that are in hard to reach areas or areas in close proximity to dangerous voltages Continuity Pole Catalog #2138.54



The Megohmmeter Test Probe provides the ability to access test points at distances and places where it is not practical to initiate the test from the front panel of the instrument.

The test button on the probe is active for all Megohmmeter switch positions on the instrument and will initiate an insulation test when pressed

For multimeter functions, the probe is active without the need to press the **Test** button.

The probe is equipped with a flashlight function that can be activated to illuminate the area around the test point.

The probe tip is removable and replaceable.

Megohmmeter Test Probe Catalog #2155.75



Included with Model 6532 & Model 6534 (batteries and quick start guide, not shown)

ACCESSORIES	CATALOG NO.
Megohmmeter Test Probe	2155.75
Case - Field Case for all Handheld Megohmmeters (Waterproof)	
Case - Hands Free Carrying Case for all Handheld Megohmmeters	
Continuity Pole	



Find Quality Products Online at:

www.GlobalTestSupply.com